Crosslinking through Spiroorthoesters | 133

FLAME RETARDANCE AND SHRINKAGE REDUCTION OF POLYSTYRENE MODIFIED WITH ACRYLATE CONTAINING-PHOSPHORUS AND CROSSLINKABLE SPIROORTHOESTER MOIETIES

J. Canadell¹, B. J. Hunt², A. G. Cook², A. Mantecón¹, V. Cádiz¹ ¹ Departament de Química Analítica i Química Orgànica. Universitat Rovira i Virgili. Marcel.lí Domingo s/n, 43007 Tarragona, Spain ² Polymer Centre, Department of Chemistry, University of Sheffield, Sheffield S3 7HF, United Kingdom

Abstract

Styrene was radically copolymerized with a spiroorthoester with an acrylate group (SOE-AC), and terpolymerized with SOE-AC and diethyl(methacryloyloxymethyl)-phosphonate (DEMMP). This was done for several different feed ratios, to obtain polymers with spiroorthoesters moieties in the side chain. These polymers were then crosslinked with ytterbium triflate, as cationic initiator, via the double ring-opening polymerization. The thermal stability and fire retardance properties of these materials were evaluated by TGA and LOI. The DEMMP-containing polymers give materials which were significantly more flame retarded than the non phosphorus-containing materials, as indicated by the LOI measurements. The volume changes measured upon crosslinking of the polymers were evaluated by density measurements with a gas pycnometry. In all the cases, expansion was observed. This indicates that SOE-AC is an effective monomer for crosslinkable polymers without volume changes.

Keywords: radical copolymerization; cationic crosslinking; flame retardance; heteroatom containing polymers; spiroorthoesters; styrene; ytterbium triflate

INTRODUCTION

Typical polymerizations of vinyl and monocyclic monomers (e.g., styrene, methyl methacrylate, and epoxy resins) and curing of materials are accompanied by some degree of shrinkage, which can lead to internal compressive stress in the material producing poor adhesion of coatings to the substrate. delamination, and the appearance of microvoids and microcracks, which reduce the durability of the materials.¹ The most common way of reducing this shrinkage is to use inert fillers. In some applications such as encap-sulating, potting, and impregnating this is not possible due to the significant increase of the viscosity, which restricts material flow, and mold filling properties. Another problem inherent to the use of fillers is their tendency to settle out, giving rise to inhomogeneous systems.2

The most effective method of solving this problem is to use socalled "expanding monomers", which can polymerize without shrinkage or even show some expansion. А number of spirobicyclic monomers have been reported as an effective way of reducing shrinkage during the double ring-opening polymerization.^{1,3,4} Amongst these are the spiroortho-esters (SOEs),

which can be prepared from epoxides and lactones and exhibit a wide variety of structures.⁵ The introduction of vinyl or acrylate functionalities into the SOF structure allows the free-radical polymerization to yield soluble polymer with intact spiroorthoester functionality. These can be crosslinked. without significant shrinkage, by cationic double ringopening polymerization using a Lewis acid initiators.⁶⁻⁸

Considerable attention has been made in the last decade to controlling the inherent flammability of organic polymers by the physical incor-poration of fire retardant additives. However, the incorporation of additives has disadvantages. several These additives are often required in high loadings to be effective, leading to concomitant undesirable changes in physical and mechanical properties. Also, additives may leach from the polymer through normal service and ageing. An alternative approach is the chemical incorporation into the structure of the polymer via copo-lymerization or some chemical modifications. Fire retardant generally polymers contain heteroelements such as halogen. phosphorus, silicon or boron. Although halogen-containing flame-

> exceptionally retardants are efficient. have clear thev disadvantages, as they generate toxic and corrosive gases during thermal degradation. In recent years, phos-phorylation has been considered to be one of the most efficient means of conferring flame retardancy on synthetic polymer materials.9-11

> In a previous work⁶ we studied the free-radical copolymerization of a SOE-containing monomer, 1,4,6trioxaspiro[4,4]-2-nonylmethyl acrywith late (SOE-AC), different phosphorus-containing comonomers. yielding linear polymers with spiro- orthoester moieties as side pendant groups and phosphorus in their structure. These polymers were crosslinked cationically with ytterbium triflate as initiator. In all cases, expansion was observed and the incorporation of phosphorus incre-ased LOI values improving the flame retardancy of materials. However, they presented glass transition (T_qs) below room temperature limiting the applications of these materials.

> Encouraged by these findings, we have embarked on improving T_gs of these crosslinked polymers without detriment of flame retardancy and expansion, by introducing rigid structures into the polymer. Thus, this work presents the radical terpolymerization of styrene, SOE-AC and diethyl (methacryloyloxymethyl)-

phosphonate (DEMMP). The volume change observed during the

Crosslinking through Spiroorthoesters | 135

cationic crosslinking was calculated by gas pycnometry. Finally, flame retardancy properties of the polymers were investigated by limiting oxygen index (LOI) measurements.

EXPERIMENTAL

Materials

Styrene (ST; Aldrich) was freshly distilled before use. Ytterbium (III) trifluoromethanesulfonate [Yb(OTf)₃; Aldrich] was used as received. 2,2'azobisisobutyronitrile (AIBN; Aldrich) was recrystallized from methanol before use. All solvents were purified by standard procedures.

Instrumentation

¹H NMR (400 MHz), ¹³C NMR (100.6 MHz), and ³¹P NMR (161.9 MHz) spectra were obtained with a Varian Gemini 400-MHz Fourier transform spectrometer with tetrachloroethane-d₂ or CDCl₃ as the solvent and tetramethylsilane and phosphoric acid as internal standards.

Crosslinking studies were performed on a Mettler DSC-821e thermal analy-zer in covered Al pans under N₂ at a scanning rate of 10 °C/min. The determination of the glass transition temperatures (T_g 's) was carried out on a Mettler DSC-822e thermal analyzer in covered Al

pans under N_2 at scanning rate of 20 °C/min.

The isothermal polymerization process at 80 °C was monitored with FTIR-680 Plus an spectrophotometer with a resolution of 4 cm^{-1} in the absorbance mode. An attenuated-total-reflection accessory with ther-mal control and a diamond crystal was used to Fourier obtain transform infrared/attenuated total reflection (FTIR-ATR) spectra.

Thermogravimetric analyses (TGAs) were performed with a Mettler TGA/SDTA 851e thermobalance. Cured samples with an approximate mass of 8 mg were degraded between 30 and 800 °C at a heating rate of 10 °C/min under nitrogen and air atmospheres.

The molecular weight distribution of the polymers was determined with a Waters gel permeation chromatograph equipped with a Waters 510 differential refractive-index detector (RID-6A from Shimadzu). The gel permeation chromatograph was using three operated Waters Shodex columns (K80M, 5-µ mixed-D gel, and 3-µ mixed-E gel) at a nominal flow rate of 1 mL/min and with a sample concentration of 0.1% in tetrahydro-furan as the solvent. Monodispersed polystyrene standards were purcha-sed from Polymer Laboratories for instrument calibration.

The densities of the materials were measured with a Micromeritics

Accu-pyc 1330 TC helium pycnometer at 30 °C.

LOIs were measured on a Fire Testing Technology flammability unit in con-formance with ASTM D 2863 for samples measuring 100 mm x 6 mm x 3 mm and supported on glass fibers.

Monomer Synthesis

Synthesis of 2-bromomethyl-1,4,6-trioxaspiro [4,4] nonane $(SOE-Br)^5$

Epibromohydrin (Fluka), γ -butirolactone (γ -BL; Aldrich), boron trifluoride diethyl etherate (BF₃.OEt₂; Aldrich), triethylamine (Fluka).

Synthesis of 1,4,6trioxaspiro[4,4]-2-nonylmethyl acrylate (SOE-AC)¹²

Acrylic acid (Aldrich), SOE-Br, 1,8diazabicyclo[5.4.0]-undec-7-ene (DBU; Aldrich), 3-*tert*-butyl-4hidroxy-5-me-thylphenyl sulfide (Aldrich).

Synthesis of Diethyl(methacryloyloxymethyl)phosphonate (DEMMP) ^{13,14}

Methacryloyl chloride (Aldrich), diethylhydroxymethylphosphonate (Aldrich), triethylamine (Fluka).

All these materials were used as received.

Polymer Synthesis

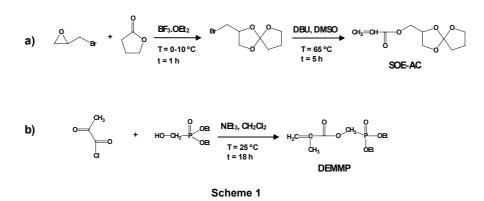
Copolymerization of ST with SOE-AC (ST/SOE-AC)

In a typical procedure, a solution of 0.99 g (9.5 mmol) of ST, 2.05 g (9.5 mmol) of SOE-AC, and 93 mg (0.56 mmol) of AIBN in benzene (20 mL) in a sealed ampoule was heated in a water bath at 65 °C for 40 h. The reaction mixture was added dropwise into n-hexane to precipitate the polymer as a white powder. The polymer was further purified by reprecipitation of the dissolved polymer from dry dichloromethane into n-hexane.

¹H NMR (tetrachloroethane-d₂): δ(ppm)= 7.4-6.2 (br, Ar-H), 4.2-3.2 (br, -O-CH₂-, -O-CH-), 2.4-1.2 (br, -CH₂-, main chain -CH-, main chain $-CH_2$ -). Terpolymers containing ST, SOE-AC, and DEMMP were obtained in benzene by a similar procedure described before. The initiator used was AIBN and the reaction was performed at 65 °C. The initiator concentration was 3% molar in all cases. All the terpolymers were recovered by precipitation in nhexane and the purification was carried out by the reprecipitation of the dissolved polymer from dry dichloromethane into n-hexane.

¹H NMR (tetracloroetane-d₂): δ (ppm)= 7.6-6.4 (br, Ar-H), 4.4-3.7 (br, -O-CH₂-, -O-CH-, -O-CH₂-P-), 3.7-3.4 (br, -P-O-CH₂-), 2.4-2.2 (br, -C-CH₃), 2.0-1.7 (br, -CH₂-, main chain –CH-, main chain –CH₂-), 1.4-1.0 (br, -CH₃).

 31 P NMR (tetrachloroethane-d₂): δ (ppm)= 20.3 (br).



Terpolymerization of ST with SOE-AC and DEMMP (ST/SOE-AC/DEMMP)

Crosslinking Reactions

The cationic crosslinking of SOEcontaining polymers was carried out by mixing the corresponding polymer with 1phr (1 part per 100 of polymer weight/weight) of ytterbium triflate and, after suitable homogenization, the mixture was heated at 80 °C for 5 hours.

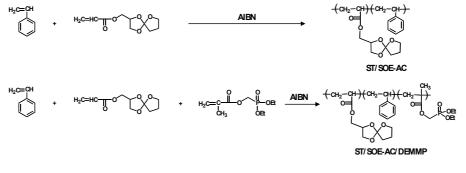
RESULTS AND DISCUSSION

SOE-containing monomer, 1,4,6trioxaspiro[4,4]-2-nonylmethyl acrylate (SOE-AC) was synthesized via the described general procedure for the ester synthesis, by direct C-O bond formation between carboxylic acids and alkyl halides using DBU as a strong organic base.¹⁵ SOE-AC was prepared by the reaction of SOE-Br with acrylic acid in the presence of DBU under mild conditions (Scheme 1a). SOE-Br was previously obtained from a cyclization reaction of epibromohydrin and γ -butirolactone in a BF₃.OEt₂ catalyzed reaction.⁵

was synthesi-zed by condensation of methacryloyl chloride with diethyl hydroxylmethyl phosphonate as shown in Scheme 1b.

Copolymers of ST with SOE-AC and terpolymers of ST, SOE-AC and the phosphorus-containing DEMMP, were prepared by freeradical solution polymerization in benzene using AIBN as initiator at 65 °C for 36-44 h (Scheme 2). The unimodal, but broad, GPC curves of the obtained copo-lymers supported the successful copolymerizations.

The structure of the polymers was confirmed by ¹H, ¹³C, and ³¹P NMR and IR spectroscopy. ¹H NMR spectrum of the copolymer ST/SOE-AC: 56/44 [(Figure (1a)], ¹H NMR spectrum [(Figure (1b)], and ³¹P NMR spectrum [Figure (1c)] of the terpolymer ST/SOE-AC/DEMMP : 42/18/40 are shown. The composition of the copolymers was determined by the integration ratios of the following signals in ¹H NMR



Scheme 2

| The | phosphorus- | containing | spectra: 1) ST/SOE-AC: 7.6-6.2 (5 |
|--------------|-------------|------------|---|
| unsatura-teo | d monomer, | DEMMP, | $H_{\text{ST}})$ and 4.4-3.0 (7 $H_{\text{SOE-AC}})$; 2) |

ST/SOE-AC/DEMMP: 7.6-6.2 (5 H_{ST}), 4.4-3.5 (7 H_{SOE-AC} + 6 H_{DEMMP}), and 1.2-1.0 (6 H_{DEMMP}); 3) ST/DEMMP: 7.6-6.2 (5 $\ensuremath{\mathsf{H}_{\text{ST}}}\xspace$) and 4.4-3.8 (6 H_{DEMMP}); 4) SOE-AC/DEMMP: 4.6-3.5 ppm (7H_{SOE-AC} 6H_{DEMMP}) and 1.5-1.3 ppm + (6H_{DEMMP}). These two last signals correspond to the spectra of the copolymers ST/DEMMP and SOE-AC/DEMMP, not shown in the figures. For the copolymer ST/SOE-AC system, signals of the five aromatic protons of the styrene units appear at 7.6-6.4 ppm. The signals at 4.2-3.2 ppm correspond to the -O-CH₂- and -O-CH- of SOE unit. Between 2.4-1.2 ppm the rest of SOE and main chain protons appear. In Figure (1b) the signals corresponding to the phosphoruscontaining comonomer are clearly identifiable. In Figure (1c) the single ³¹P signal is broad due to the presence of different diastereo-mers and the sequential distribution of the comonomers. For the same reason, in the ¹H NMR spectra some signals are split.

The IR spectra of the copolymers show characteristic bands of the

Crosslinking through Spiroorthoesters | 139

carbonyl ester group at 1731 cm⁻¹, aromatic ring of styrene unit at 1493 cm⁻¹ and between 1200 and 1000 cm⁻¹ C-O-C vibrations assignable to the SOE moieties. Moreover, in the terpolymer, absorptions at 1247 cm⁻¹ corresponding to P=O of phosphonate moieties appear.

In the copolymerizations of ST/SOE-AC the initial feed ratios and the copolymer compositions are in close agreement with the initial feed ratios. Unfortunately, the phosphorus-containing terpolymers showed a lower incorporation of SOE-AC. When the initial feed ratio of SOE-AC was 22% molar, no incorporation of SOE-AC into the structure of the copolymer was detected (table 1). These results would seem to indicate that the DEMMP monomer is more reactive than the other monomers. especially the SOE-AC. Table 1 shows the molecular weights, determined by SEC, which are moderate, for these materials and range between 0.9 x10⁴ and 2.9 x10^⁴ g/mol. The T_qs values, obtained from DSC measurements, are also presented in Table 1 and

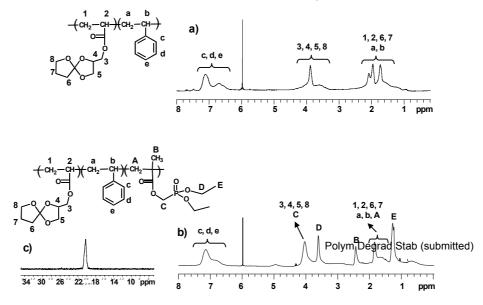


Figure 1. a) ¹H NMR of copolymer ST/SOE-AC: 56/44, b) ¹H NMR of terpolymer ST/SOE-AC/DEMMP: 42/18/40, c) ³¹P NMR of terpolymer ST/SOE-AC/DEMMP: 42/18/40.

range, between 19 and 98 °C. Figure 2 shows the DSC curves of polystyrene (1), SOE-AC homopolymer (5) and the ST/SOE-AC copolymers (2-4). As can be seen, the $T_{g}s$ values of the copolymers are between those of both homopolymers, which would indicate that random copolymers were obtained. The fact that a single T_{g} was observed indicates that block polymerization does not using ytterbium triflate as a cationic initiator (Scheme 3). This reaction takes place by a double ringopening of the pendant SOEs moieties to yield a poly(ether-ester) chain.¹⁶⁻¹⁸ In the case of the SOE used in this work, the reaction yielded crosslinking mate-rials which were insoluble in common organic solvents.

that block polymerization does not The crosslinking of all linear **Table 1**. Radical copolymerization of ST with SOE-AC and radical terpolymerization of ST with SOE-AC and DEMMP.

| Entry | Polymer | Monomer Feed Ratio (mol %) ST : SOE-AC : DEMMP (wt% P) | Copolymer Composition (mol %) ST : SOE-AC: DEMMP (wt% P) ^a | Yield (%) | Mw x 10⁴ (g/mol) ^ь | Tg (°C) |
|---|-----------|---|---|--------------|-------------------------------------|------------|
| 1 | SOE-AC | 0 : 100 : 0 (0) | 0 : 100 : 0 (0) | 66 | 2.5 | 32 |
| 2 | ST/SOE-AC | 75 : 25 : 0 (0) | 77 : 23 : 0 (0) | 53 | 1.0 | 73 |
| 3 | | 50 : 50 : 0 (0) | 56 : 44 : 0 (0) | 61 | 1.1 | 57 |
| 4 | | 25:75:0(0) | 39 : 61 : 0 (0) | 54 | 1.4 | 47 |
| 5 | ST | 100 : 0 : 0 (0) | 100 : 0 : 0 (0) | 82 | 0.9 | 98 |
| 6 | SOE- | 0:79:21 (3) | 0:72:28 (3.9) | 61 | 2.9 | 25 |
| | AC/DEMMP | | | | | |
| 7 | ST/SOE- | 64 : 22 : 14 (3) | 66 : 0 : 34 (7.0) | 38 | 1.4 | 40 |
| | AC/DEMMP | | | | | |
| 8 | | 42 : 42 : 16 (3) | 42 : 18 : 40 (8.9) | 51 | 1.2 | 27 |
| ^a Estimated by ¹ H NMR ^b Weight-average molecular weight estimated by GPC (based Chipotystyrene standards). ⁴⁸ | | | | | 1.3 | 19 |
| 10 | ST/DEMMP | 88 : 0 : 11 (3) | 90 : 0 : 10 (2.6) | 73 | 0.9 | 75 |

occur. As expected, an increase in amount of styrene in the copolymers increases the T_g of the materials, due to the rigid and bulky phenyl groups.

The cationic crosslinking of all SOEcontaining polymers was performed

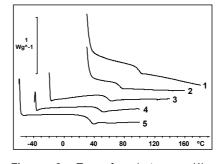
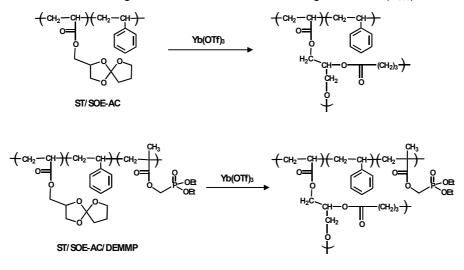


Figure 2. T_gs of polystyrene (1), copolymers ST/SOE-AC: 77/23 (2); 56/44 (3); 39/61 (4); and SOE-AC homopolymer (5).

polymers were studied by DSC. The experiments showed a weak and broad exotherm, which does not allow an accurate determination of the reaction enthal-pies to be made. These low enthalpy values can be associated to the low ring tension of SOEs and are in agreement with assessed by dynamic thermogravimetric analysis (TGA) under nitrogen and in air atmosphere (Table 2). The TGA curves and derivative TGA curves are given in Figures 3 and 4. Under both atmospheres, the temperature for 5% weight loss ($T_{5\%}$) of the



Scheme 3

other reported data.¹⁹ A second scan was performed to evaluate the T_g of the crosslinked polymers (Table 2). As can be seen, T_g s for the crosslinked polymers are lower than the linear precursors. This unusual result can be rationalized in terms of differing flexibility of the chain. The rigid and bulky ring SOE becomes an aliphatic and more flexible linear chain in the network, decreasing the T_g of materials.

The thermal degradation behaviours of the crosslinked polymers were

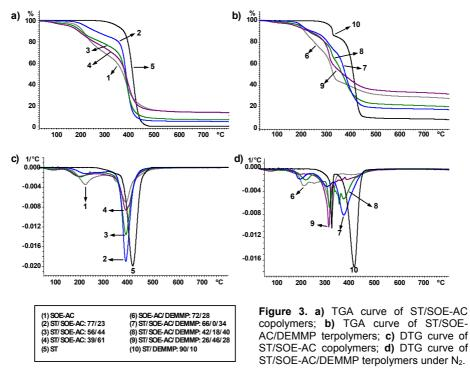
copolymers lay between those the homopolymers and decreases as the SOE content increases. Under nitrogen, the presence of styrene into a copolymer with SOE-AC has a dramatic effect on char formation, with a drop from 14 to 0.7% char being observed on increasing the styrene content from 0 mol% to 100 mol% (Table 2 and Figure 3a). This can be rationalized in terms of the differing degradation mechanisms of the two base polymers: Polystyrene proceeds by a chain scissoring mechanism followed by a

depolyme-rization and the formation of volatiles, styrene monomer and oligomers,²⁰⁻²² whereas crosslinked SOE-AC does not depolymerize and promotes carbona-ceous char. Similarly, under air atmosphere the char formation at 500 °C decreases as styrene content increases (Table 2 and Figure 4a).

Crosslinking through Spiroorthoesters | 143

In all cases, the char yield under air at 800 °C is zero.

It can be seen from Table 2 and Figure 3a, that the thermal degradation of the copolymers starts at lower temperatures with increasing SOE-AC content, due to the labile linear ester groups in the network. Also, we observe from derivatives of



However, the char yield of SOE-AC homopolymer is lower than some ST/SOE-AC copolymers. This result suggests a barrier effect of the SOE-AC, so the radicals which are produced through chain scission of polystyrene have more opportunity to undergo recombination reactions.

the thermogravimetric plots (Figure 3c and Figure 4c) that the mechanism of thermal degradation of copolymers is not affected by replacing nitrogen by an oxidative atmosphere with the exception of the oxidation of the char, that takes

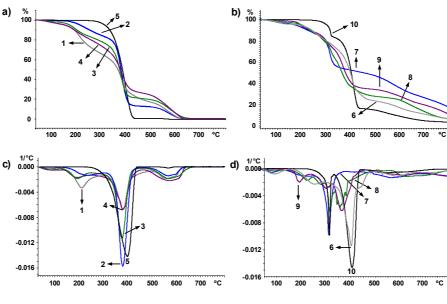
| 211 SPEACT IES. | (6) SOE-AC/DEMMP: 72/28 |
|----------------------|-------------------------------|
| (2) ST/SOE-AC: 77/23 | (7) ST/SOE-AC/DEMMP: 66/0/34 |
| (3) ST/SOE-AC: 56/44 | (8) ST/SOE-AC/DEMMP: 42/18/40 |
| (4) ST/SOE-AC: 39/61 | (9) ST/SOE-AC/DEMMP: 26/46/28 |
| (5) ST | (10) ST/DEMMP: 90/10 |

144 Crosslinking through Spiroorthoesters

place at temperatures higher than 500 °C.

The TGA char yields of DEMMPcontaining terpolymers presented in Table 2 show an increase in the percentages of residual material at 800 °C under nitrogen and seems to be independent of phosphorus content. For example, the copolymer 8 that contains 8.9 % of phosphorus, presents lower char than copolymer

phosphorus-unmodified the copolymers, independently of the atmosphere. However, the derivate curves of the thermogravimetric plots (Fig. 3d) showed a new maximum that appears close to 310 ° C, under nitrogen atmosphere. This maximum could be attributed to DEMMP degradation. A small peak, at around



9. which contains 6.3 % of phosphorus. This can be attributed to the effect of increasing SOE-AC content, which also promotes char formation. Similarly results were observed under an air atmosphere.

The terpolymers started the pyrolysis at similar temperatures to Figure 4. a) TGA curve of ST/SOE-AC copolymers; b) TGA curve of ST/SOE-AC/DEMMP terpolymers; c) DTG curve of ST/SOE-AC copolymers; d) DTG curve of ST/SOE-AC/DEMMP terpolymers under air.

200 °C, could be assigned to the degradation of SOE-AC, as it does not appear in either the polystyrene or styrene/DEMMP polymers. At higher temperatures, between 370 and 380 °C another peak appears, associated with the styrene and the SOE-AC degradations. In addition,

phosphorus-free resin, for the thermoxi-dative degradation takes place at temperatures higher than 500 °C, while for the phosphorus containing resins it does not take place. This behavior may be in accordance with the mechanism of actuation of phosphorus in improving fire resis-tance, in which the phosphorus forms an insulating protective layer.

flame retardancy of the materials. However, only the % of phosphorus no justify these results and seems to be that SOE-AC content also contributes to LOI values.

The char produced in the LOI test of DEMMP-containing polymers was characterized by solid-state ³¹P MAS NMR (Figure 6). The sharp signal at 0 ppm corresponds to the

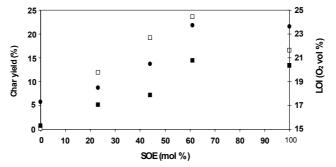


Figure 5. Char Yields (wt%) under nitrogen at 800 °C, under air at 500 °C and LOIs (O_2 vol %) for ST/SOE-AC varying levels of SOE-AC. Left abscissa: Char Yields (\blacksquare) under N_2 and (\Box) under air; right abscissa: LOI (\bullet)

The limiting oxygen index (LOI) values, which can be taken as indicators for evaluating the flame retardancy of the phosphorusmodified polymers, were also measured and are shown in Table 2. The LOI values of copolymers SOE-AC/ST increase with the SOE-AC content. Char yield is correlated to the polymer's flame retardancy.²³ In Figure 5 we can observe a good correlation between the amount of SOE-AC in the copolymer and the char yields and LOI values. All phosphorus-containing terpolymers showed higher LOI values. indicative of an improvement in the

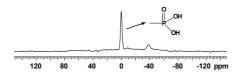


Figure 6. Solid-state ³¹P NMR spectra of char residue (from the LOI test) of ST/SOE-AC/DEMMP : 26/46/28 terpolymer.

known monophosphoric acid.²⁰

It has been reported that cationic double ring-opening of SOEs takes place without shrinkage or even with expansion.^{1,24} Therefore, the volume changes in the crosslinking reaction of the polymers containing SOE moieties were evaluated by

density measurements with a Micromeritics helium pycnometer at 30 °C before and after crosslinking (Table 3). The volume change was calculated with the following equation:

$$\Delta V (\%) = \frac{d_{\text{crosslinked polymer}} - d_{\text{initial mixture}}}{d_{\text{initial mixture}}} \times 100$$

where $d_{crosslinked polymer}$ is the density of the crosslinked polymer and d_{linear}

| Polymer | Dens (| Δ٧ | |
|-------------------------|-----------|-------------|-------|
| . erjer | Linear | Crosslinked | (%) |
| SOE-AC ST/SOE-AC | 1.145 | 1.110 | -3 |
| 77 : 23 | 1.112 | 1.105 | -0.6 |
| 56 : 44 | 1.127 | 1.111 | -1.4 |
| 39 : 61 | 1.135 | 1.108 | -2.3 |
| SOE-AC/DEMMP ST/SOE- | 1.128 | 1.098 | -2.6 |
| AC/DEMMP | 1.110 | 1.105 | -0.45 |
| 42 : 18 : 40 | 1.123 | 1.106 | -1.5 |
| 26 : 46 : 28 | | | |

polymer is the density of the linear polymer. Thus, negative values indicate expansion.

Although typical crosslinking reactions are generally observed significant volume shrinkage,²⁵ in all cases, negative values of the volume change were observed, and therefore the crosslinking process is accompanied by expansion. It can be seen that increasing the amount of SOE-AC gives rise to a greater expansion of the materials. Therefore, it can be concluded that the SOE moieties used here proved to be effective mo-nomers for obtaining crosslinkable materials.

CONCLUSIONS

Styrene was copolymerized radically with a SOE-containing monomer, SOE-AC, previously synthesized, and terpolymerized with both SOE-AC and diethyl(methacryloyloxymethyl) phos-phonate. The structure of linear polymers was confirmed by ¹H and ³¹P NMR and as well as IR spectroscopy. These polymers were crosslinked through the SOE moieties to yield a poly(ether-ester) network using ytterbium triflate as cationic initiator. A correlation of SOE-AC content in ST/SOE-AC copolymers with LOI values and char yields was detected. phosphorus-Furthermore. containing polymers showed higher LOI and char yields values with free-phosphorus compared polymers, indicating an the improvement in flame retardancy of the materials. All the polymers undergo expansion during crosslinking, increasing with SOE-AC content.

The authors thank the Comisión Interminesterial de Ciencia y Tecnología (MAT2005-01593) and (MAT2005-01806) for providing financial support for this work.

Crosslinking through Spiroorthoesters | 147

REFERENCES AND NOTES

- 1. Expanding Monomers: Synthesis, Characterization and Applica-tions; Shadir, R. K.; Luck, R. M., Ed; CRC: Boca Rataon, FL, 1992.
- Handbook of Epoxy Resins, Lee, H.; Neville, K.; Eds. McGraw-Hill: New York, 1982.
- Hino, T.; Endo, T. Macromolecules 2003, 36, 5902.
- 4. Takata, T.; Endo, T. Prog Polym Sci 1993, 18, 839
- 5. Bodenbenner, K. Justus Liebig Ann 1955, 625, 183.
- Canadell, J.; Hunt, B. J.; Cook, A.; Mantecón, A.; Cádiz, V. J Polym Sci Part A: Polym Chem 2006, 44, 6728.
- Kitamura, N.; Takata, T.; Endo, T.; Nishikubo, T. J Polym Sci Part A: Polym Chem 1991, 29, 1151.
- Kume, M.; Hirano, A.; Ochiai, B.; Endo, T. J Polym Sci Part A: Polym Chem 2006, 44, 3666.
- Ebdon, J. R.; Jones, M. S. in Polymeric Materials Encyclopedia, Eds. J. C. Salomone, CRC Press, 1996.
- Jain, P.; Choudhary, V.; Varma, I. K. J Macromol Sci. Polym Rev 2002, 42, 139.
- 11. Liaw, D. J. J Polym Sci Part A: Polym Chem 1997, 35, 2365.
- 12. Canadell, J.; Mantecón, A.; Cádiz, V. J Polym Sci Part A: Polym Chem 2006, 44, 4722.
- Liepins, R.; Surles, J. R.; Morosoff, N.; Stannet, V.; Duffy, J. J.; Day, F. H. J Appl Polym Sci 1978, 22, 2403.

- Ebdon, J. R.; Hunt, B. J.; Joseph, P.; Konkel, C. S.; Price, D.; Pyrah, K.; Hull, T. R.; Milnes, G. J.; Hill, S. B.; Lindsay, C. I.; McCluskey, J.; Robinson, I. Polym Degrad Stab 2000, 70, 425.
- 15. Isobe, N.; Nishikubo, T.; Tagoshi, H.; Endo, T. Makromol Chem 1988, 189, 287.
- 16. Bailey, W. J. J Macromol Sci Chem 1975, A9(5), 849.
- Matyjaszewski, K. J Polym Sci Part A: Polym Chem 1984, 22, 29.
- Nishida, H.; Sanda, T.; Endo, T.; Nakahara, T.; Ogata, T.; Kusumoto, K. J Polym Sci Part A Polym Chem 1999, 37, 4502.
- Mas, C.; Ramis, X.; Salla, J. M.; Mantecón, A.; Serra, A. J Polym Sci Part A Polym Chem 2003, 41, 2794.
- Wyman, P.; Crook, V.; Ebdon, J. R.; Hunt, B. J.; Joseph, P. Polym Intern 2006, 55, 764.
- Jang, B. N.; Wilkie, C. Polymer 2005, 46, 2933.
- Faravelli, T.; Pinciroli, M.; Pisano, F.; Bozzano, M.; Dente, M.; E. Ranzi. J. Anal Appl Pyrol 2001, 60, 103.
- 23. Van Krevelen, D. W. Polymer 1975, 16, 615.
- 24. Bailey, W. J.; Iwama, H.; Tsushima, R. J Polym Sci: Symposium 1976, 56, 117.
- 25. Chung, K.; Takata, T.; Endo, T. Macromolecules 1997, 30, 2532.